

# MO DU LAR-

Our Modular solutions is adapted to all your desires.

The structure with an aluminum frame, combines stability and design.

You can connect several structures together to create different configurations in L or U. We offer you a wide range of accessories.

### HOW-— DOES ─ WORK?

#### Our MODULAR range will give you the visibility you

With his sillicone finishes and models, the Modular will be your best showcase for your products. The installation is very fast and does not require any tools.

The versatility of Modulars get one of the absolute best displays on the market.





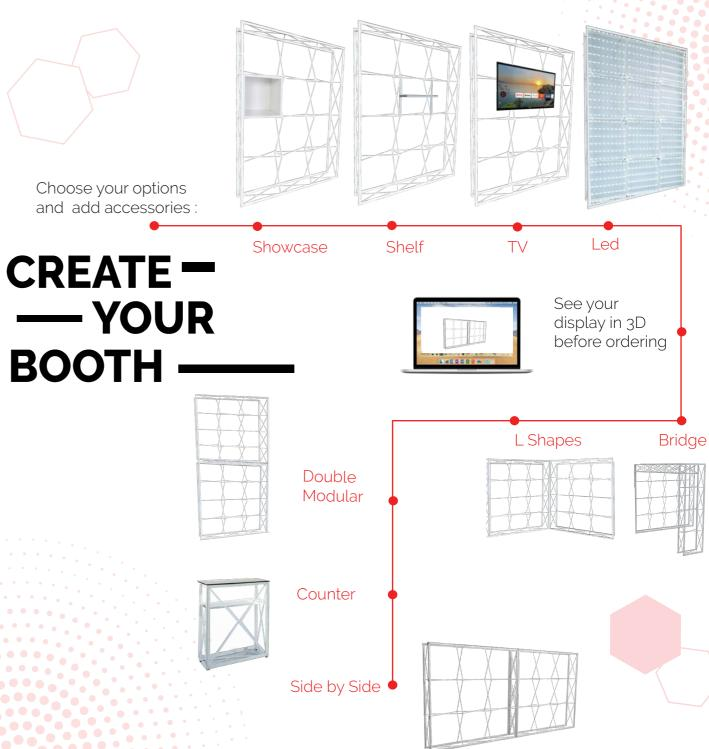


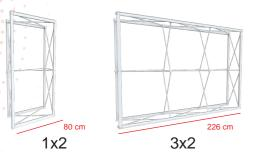


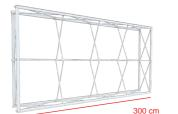




Step 3 Step 1 Step 2 Install the banner Unfold the modular Build the structure





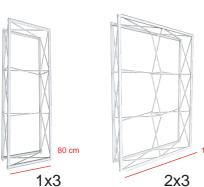


4x2

#### **MODULES** SIZES

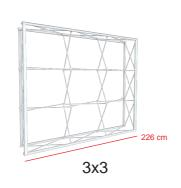
## **MODULES**

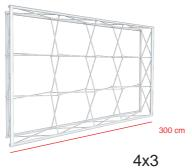
## - OPTIONS Full Package

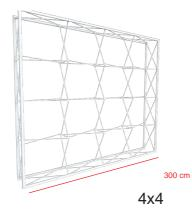


1x4

4x2















- · Standard straight Frame
- · 4 front bars, 2 back bars, 4 side bars
- Carry bag
- Front print + 2 side print



**Curved Package** 

- · Curved Frame
- · 4 front bars, 2 back bars, 4 side bars
- Carry bag
- Front print + 2 side print



- · Plus Frame
- · 4 front bars, 4 back bars, 4 side bars
- Wheeled trolley bag
- Front print + 2 side print
- Backlit curtain set



**Side Led Package** 

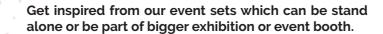
- Plus Frame
- · 4 front bars, 4 back bars, 4 side bars
- Wheeled trolley bag
- Front print + 2 side print
- Top and bottom side led



10

## MO DU LAR © © 100





Mixed it with our LED ladder light box panels and provide direct graphic illumination throughout the entire front and side graphic panels.

Designed your booth with simple backwall, L shape stand or complete booth solution with storage room, bridges and lights.





- Curved modular frame 4x3
- Modular counter



#### Professional Modular 116






- Height varies stand
- Storage area with door or window curtain



600 cm





#### Professional Modular 113





- Design in U
- Storage area with door or curtain

#### Professional Modular 103



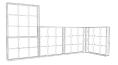


- Design in L shape
- Led or halogen lamp Optional

#### Professional Modular 104







- Design in L shape
- Straight connector for a seamless side by side effect



 $^2$ 



#### Professional Modular 108





Bridge Led Option

- Design with bridgeUpper led spot Optional



#### Professional Modular 110








#### Professional Modular 121




















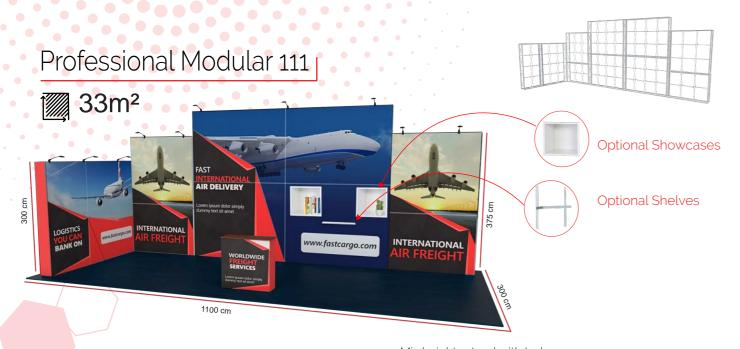
Bar Counter Option

#### Professional Modular 119





- Mix stand with backlit wall and non backlit walls
- Modular bar counter OptionalStorage area with door or curtain



- Mix heights stand with L shapeInternal showcase OptionalExternal shelf Optional



- Mix stand of straight and curved frames
- Side by side connector

